
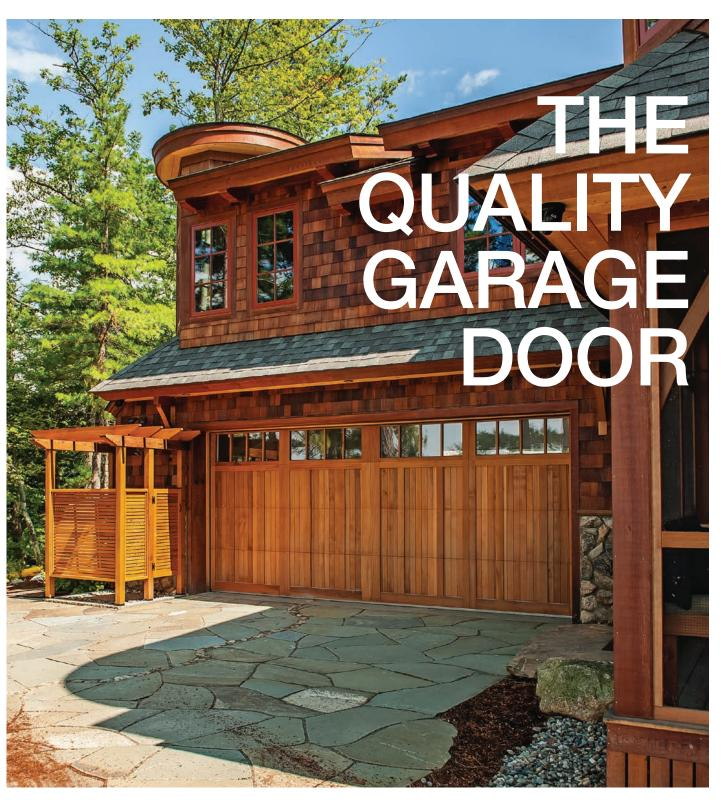


C.H.I.

| RESIDENTIAL PRODUCT GUIDE





QUALITY

C.H.I. Overhead Doors built its reputation on quality and craftsmanship. We practice streamlined manufacturing and follow strict quality control measures to ensure our garage doors are delivered damage free and ready to install.

SERVICE

At C.H.I., great service is our priority before and after the sale. Our veteran customer service team provides expert product knowledge and industry leading warranty support to ensure that we deliver on all our promises.

SPEED

The garage door is the largest entry into your home, and we understand that installations need to be completed quickly. That's why we offer our dealers short lead times and on-time deliveries, to provide the fastest service possible.

FIND YOUR GARAGE DOOR



Raised Panel page 4



Stamped Carriage House page 8



Flush Panel page 12



Accents Woodtones page 16



Overlay Carriage House page 20



Recessed Panel page 24



Aluminum Full-View page 26



Fiberglass page 28




RAISE THE STANDARD


RAISED PANEL

Add depth to your garage door with C.H.I.'s raised panel design, available in both short and long panel options. The raised panels start with a recessed edge, but the interior surface of each panel is brought slightly forward, adding just a hint of definition to a classic garage door design.

GARAGE DOOR STYLES



Short Panel




Long Panel



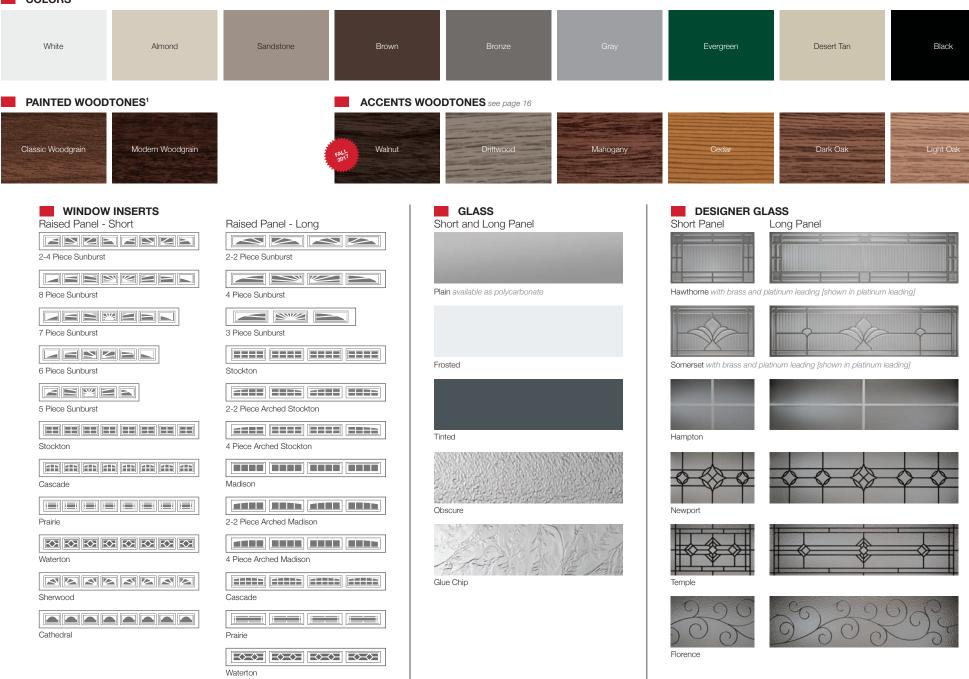


Long Raised Panel, Model 4216 shown in evergreen with optional cascade window inserts.





COLORS¹



Sherwood

RAISED PANEL MODEL SELECTION CHART

Select Your Garag	je Door Model							
GOOD				BETTER			BEST	
Insulation Type	No Ins	sulation	9/16" Polystyrene	1-3/8" F	Polystyrene	1-13/16" Polystyrene	1-3/8" Polyurethane	1-7/8" Polyurethane
R-value	R-0.0		R-3.56	R-7.94		R-9.65	R-13.40	R-17.19
Backing	_		Vinyl	Vinyl		Steel	S	teel
Construction Type	Standard	Heavy Duty	Standard	Standard	Heavy Duty	Medium Duty	Medium Duty	Heavy Duty
Panel Style / Model Num	ber							
Short Panel	2250	2240	2255	2251	2241	2283	2206	2216
Long Panel	4250	4240	4255	4251	4241	4283	4206	4216
Personalize Your	Garage Door							
Colors¹ All Models are avail	lable in: White	Almond Sandstone						
Brown	•	•	•	•	•	•		•
Bronze						•		•
Gray						•		
Evergreen		•			•	•		•
Desert Tan Black	•		•	•		•		•
Painted Woodtones ¹	•		•					
			-					
Accents Woodtones ¹						•		•
Designer Glass						•	•	•

¹ Refer to your local C.H.I. Dealer for exact color and woodtones match.



Limited Lifetime Warranty

Part of owning a C.H.I. garage door is knowing that you can rely on the industry's best warranty. To maintain proper operation, an annual service inspection by a C.H.I. dealer is encouraged.







†3 years for standard or 6 years for medium and heavy duty hardware.



Visit our website

For more information, photos, or videos visit our website, chiohd.com/raised-panel






REKINDLE THE PAST


STAMPED CARRIAGE HOUSE

Rustic craftsmanship brings unparalleled warmth and individuality to our line of carriage house style garage doors. Built with handcrafted details and a deeply embossed wood grain finish, this series perfectly captures the appeal of traditional carriage house doors.

GARAGE DOOR STYLES

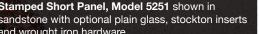


Stamped Short



Stamped Long








Stamped Long Panel, Model 5916 shown in white with optional stockton window inserts and plain glass with standard spade hardware.







COLORS¹



PAINTED WOODTONES¹





















Stockton

2-2 Piece Arched Stockton



3 Piece Arched Stockton



4 Piece Arched Stockton



Madison



2-2 Piece Arched Madison



3 Piece Arched Madison



4 Piece Arched Madison




Cascade

GLASS



Plain available as polycarbonate



Frosted






Obscure



Glue Chip







Newport





Hampton



LaSalle available in 21" sections only

EXTERIOR HARDWARE



Spade standard



Wrought Iron



Barcelona 1



Barcelona 2

STAMPED CARRIAGE HOUSE MODEL SELECTION CHART

Select Your Garag	je Door Model			
	GOOD	ВЕТ	TER	BEST
Insulation Type	No Insulation	1-3/8" Polystyrene	1-13/16" Polystyrene	1-7/8" Polyurethane
R-value	R-0.0	R-7.94	R-9.65	R-17.19
Backing	_	Vinyl	Steel	Steel
Construction Type	Standard	Standard	Medium Duty	Heavy Duty
Panel Style / Model Num	ber			
Stamped Short	5250	5251	5283	5216
Stamped Long	5950	5951	5983	5916
Personalize Your (Garage Door			
Colors ¹ All Models are avail	lable in: White	Almond Sandstone		
Brown	•	•	•	•
Bronze				•
Desert Tan • Black		•	•	•
Painted Woodtones	•	•		
Accents Woodtones ¹			•	•
Designer Glass			•	•

¹ Refer to your local C.H.I. Dealer for exact color and woodtones match.



Limited Lifetime Warranty

Part of owning a C.H.I. garage door is knowing that you can rely on the industry's best warranty. To maintain proper operation, an annual service inspection by a C.H.I. dealer is encouraged.







†3 years for standard or 6 years for medium and heavy duty hardware.



LESS IS MORE

FLUSH PANEL

For a modern take on classic design, and a unique approach to traditional carriage house construction, our flush garage doors provide sleek, clean lines and numerous style options.

GARAGE DOOR STYLE

Flush Panel










Learn more at chiohd.com/flush-panel



COLORS¹



ACCENTS WOODTONES¹ see page 16











Models 2284, 2217



2-4 Piece Sunburst



8 Piece Sunburst



7 Piece Sunburst



6 Piece Sunburst



5 Piece Sunburst



Stockton



Cascade



Prairie



Waterton





Cathedral

Model 5217





2-2 Piece Arched Stockton



3 Piece Arched Stockton



4 Piece Arched Stockton



Madison



2-2 Piece Arched Madison



3 Piece Arched Madison



4 Piece Arched Madison




Cascade

GLASS

Short and Long Panel



Plain available as polycarbonate



Frosted



Tinted



Obscure



Glue Chip



Seeded long panel only

DESIGNER GLASS

Short Panel



Hawthorne with brass and platinum leading



Somerset with brass and platinum leading



Hampton





Newport





Long Panel



Hampton



Newport

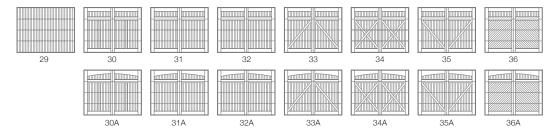


Florence




LaSalle available in 21" sections only

5217 FLUSH OVERLAY CARRIAGE HOUSE DESIGNS



EXTERIOR HARDWARE





FLUSH PANEL MODEL SELECTION CHART

Select Your Gar	rage Door Model				
	BETTER	В	EST		
Insulation Type	1-13/16" Polystyrene	1-7/8" F	1-7/8" Polyurethane		
R-value	R-10.29	R-17.54			
Backing	Steel	Steel			
Construction Type	Construction Type Medium Duty		Heavy Duty		
Panel Style / Model N	lumber				
Flush Panel	2284	2217	5217		
Flush Panel Personalize You		2217	5217		
	ur Garage Door	2217	5217		
Personalize You Colors¹ All Models are	ur Garage Door		5217		
Personalize You Colors¹ All Models are a Brown Bronze	ur Garage Door	Almond Sandstone	5217		
Personalize You Colors¹ All Models are a Brown Bronze Gray	ur Garage Door	Almond Sandstone • •	5217		
Personalize You Colors¹ All Models are a Brown Bronze	ur Garage Door available in: White	Almond Sandstone	5217		
Personalize You Colors¹ All Models are a Brown Bronze Gray Evergreen	ur Garage Door available in: White	Almond Sandstone • • •	5217		
Personalize You Colors¹ All Models are a Brown Bronze Gray Evergreen Desert Tan	ur Garage Door available in: White	Almond Sandstone • • •	5217		
Personalize You Colors¹ All Models are a Brown Bronze Gray Evergreen Desert Tan Black	ur Garage Door available in: White	Almond Sandstone • • •	5217		

¹ Refer to your local C.H.I. Dealer for exact color and woodtones match.



Limited Lifetime Warranty

Part of owning a C.H.I. garage door is knowing that you can rely on the industry's best warranty. To maintain proper operation, an annual service inspection by a C.H.I. dealer is encouraged.










PREMIUM WOODTONE DOORS

ACCENTS WOODTONES


Featuring the most advanced, highest resolution finishes available, Accents Woodtones accurately portray a non-repeating wood grain to achieve the warmth, appeal, and beauty of a handcrafted wood garage door while providing the strength and durability of steel.


GARAGE DOOR STYLES





of a carriage house overlay garage door on a completely flat surface.





ACCENTS WOODTONES¹













EXTERIOR HARDWARE





Spade standard

Wrought Iron

Barcelona 1

Barcelona 2

WINDOW INSERTS

Models 2283, 2216





8 Piece Sunburst



7 Piece Sunburst



6 Piece Sunburst



5 Piece Sunburst



Stockton



Cascade





Waterton



Sherwood



Cathedral

Models 4283, 4216



2-2 Piece Sunburst



4 Piece Sunburst



3 Piece Sunburst



Stockton



2-2 Piece Arched Stockton



4 Piece Arched Stockton



Madison



2-2 Piece Arched Madison



4 Piece Arched Madison



Cascade



Prairie



Sherwood

Models 5283/5983, 5216/5916. 3285P, 3216P, 5217



Stockton



2-2 Piece Arched Stockton



3 Piece Arched Stockton



4 Piece Arched Stockton



Madison



2-2 Piece Arched Madison



3 Piece Arched Madison



4 Piece Arched Madison



DESIGNER GLASS

Short Panel





GLASS

Short/Long Panel



Frosted



Tinted



Obscure



Glue Chip



Long Panel









Somerset with brass and platinum leading [shown in platinum leading]





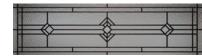
Hampton





Newport





Temple



Florence



LaSalle available in 21" sections only

5217 FLUSH OVERLAY CARRIAGE HOUSE DESIGNS



18























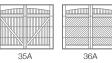




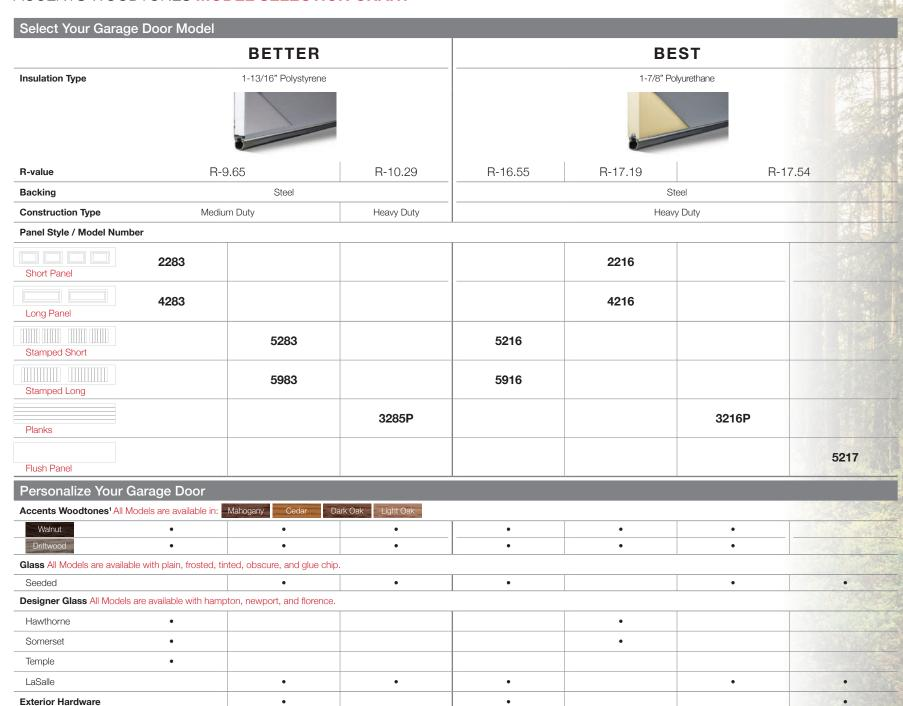








ACCENTS WOODTONES MODEL SELECTION CHART





LIFETIME

Limited Lifetime Warranty

Part of owning a

C.H.I. garage door is knowing that you can

rely on the industry's

operation, an annual

SECTIONS

SPRINGS

3 Years

Limited Lifetime

service inspection by a C.H.I. dealer is

encouraged.

best warranty. To maintain proper

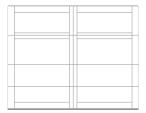
1 Refer to your local C.H.I. Dealer for exact woodtones match.

CLASSIC STYLE IN A BOLD WAY


OVERLAY CARRIAGE HOUSE

C.H.I.'s line of carriage style doors are carefully crafted, resulting in an exceptional collection of traditional doors. Whether you prefer the strength of steel, the durability of fiberglass or the beauty of rich, natural wood, you'll find the garage doors you want here with details you won't find anywhere else.


GARAGE DOOR STYLES



Steel Overlay Carriage House




Wood Overlay Carriage House




Fiberglass Overlay Carriage House











OVERLAY CARRIAGE HOUSE PERSONALIZING OPTIONS*

*Not all options shown are available with every model.



White

Sandstone Almond

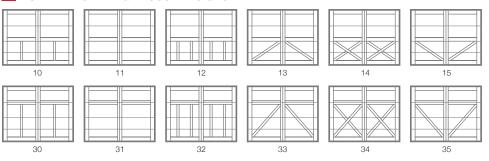
2-TONE²

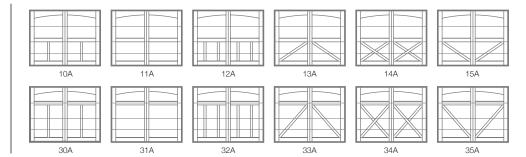


WOOD3



OVERLAY CARRIAGE HOUSE DESIGNS





WINDOW DESIGNS

Overlay - Single Row










Madison





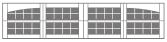
Overlay - Double Row



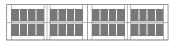
Stockton



2-2 Piece Arched Stockton



4 Piece Arched Stockton



Madison



2-2 Piece Arched Madison




4 Piece Arched Madison

GLASS



Plain available as polycarbonate



Frosted



Tinted



Obscure



Glue Chip



Seeded

EXTERIOR HARDWARE



Spade standard



Wrought Iron

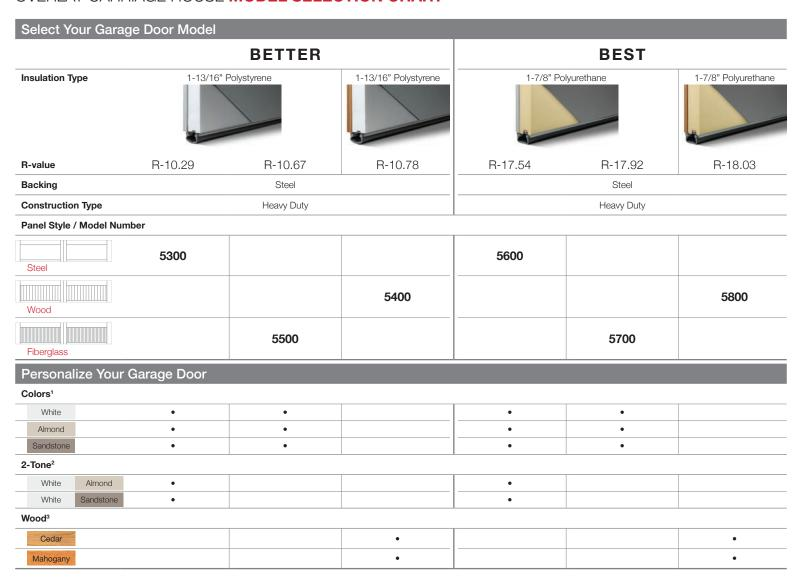


Barcelona 1



Barcelona 2

OVERLAY CARRIAGE HOUSE MODEL SELECTION CHART





Want Overlay Carriage House without the maintenance?

Check out Flush Overlay garage doors. They are completely flat, utilizing full color digital imaging to achieve the appearance of a real overlay carriage house garage doors.

See pages 12 and 16.



¹ Refer to your local C.H.I. Dealer for exact color match. 2 Wood grain textured polystyrene overlay boards are always white for a 2-tone design. 3 Wood types used are Western Red Cedar and Fijian Mahogany.



Limited Lifetime Warranty

Part of owning a C.H.I. garage door is knowing that you can rely on the industry's best warranty. To maintain proper operation, an annual service inspection by a C.H.I. dealer is encouraged.











Visit our website

For more information, photos, or videos visit our website, chiohd.com/overlay-carriage-house



^{†1} year for wood overlay models or 3 years for steel and fiberglass overlay models.



A LEGACY DEFINED

RECESSED PANEL

This beautiful, recessed panel provides the look of traditional wood frame and panel construction, shaped from steel and embossed with a natural wood grain finish.

Recessed Flush Recessed Long Panel Recessed Combo Panel Recessed Short Panel





plain glass windows.

COLORS¹

White

Almond

Sandstone



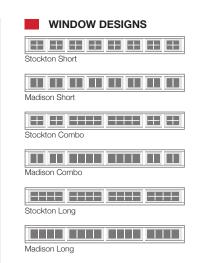
Limited Lifetime Warranty


Part of owning a C.H.I. garage door is knowing that you can rely on the industry's best warranty. To maintain proper operation, an annual service inspection by a C.H.I. dealer is encouraged.












RECESSED PANEL **MODEL SELECTION CHART**

Select Your Garage Door Model


Insulation Type

1-3/8" Polyurethane



R-value	R-12.35		
Backing	Steel		
Construction Type	Heavy Duty		
Panel Style / Model Number			
Flush	2294 Flush		
Long	2294		
Combo	2296		
Short	2298		

¹ Refer to your local C.H.I. Dealer for exact color match.





MODERN PERFECTION


ALUMINUM FULL-VIEW

A dramatic statement, made to fit your contemporary garage door application. Our aluminum full-view garage doors are expertly engineered of aluminum and glass that will give your home the perfect blend of industrial and ultra modern.

GARAGE DOOR STYLES

Full-View





ALUMINUM FULL-VIEW PERSONALIZING OPTIONS







Comes standard



Limited Lifetime Warranty

Part of owning a C.H.I. garage door is knowing that you can rely on the industry's best warranty. To maintain proper operation, an annual service inspection by a C.H.I. dealer is encouraged.








GLASS











Clear Laminated

ALUMINUM FULL-VIEW MODEL SELECTION CHART

Select Your Garage Door Model


Insulation Type

No Insulation



R-value	R-0.0	
Backing	Aluminum	
Construction Type	Heavy Duty	
Panel Style / Model Number		
Full-View	3295	

¹ Refer to your local C.H.I. Dealer for exact color match.






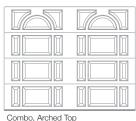
DARE TO GO BEYOND STANDARD

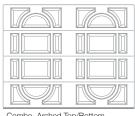
FIBERGLASS


Strength and design come together to carefully craft our fiberglass garage doors. Boasting graceful arches and daring details, these exceptional garage doors set the stage for the rest of your home.

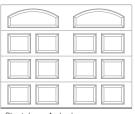
GARAGE DOOR STYLES











Short, Long Arched






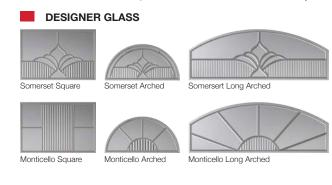
C.H.I. OVERHEAD DOORS Fiberglass Garage Doors

FIBERGLASS PERSONALIZING OPTIONS*

*Not all options shown are available with every model.







FIBERGLASS

MODEL SELECTION CHART

Select Your Garage Door Model				
Insulation Type	1-7/8" Polyurethane			

R-value	R-16.95			
Backing	Steel			
Construction Type	Heavy Duty			
Panel Style / Model Number				
Combo	2701			
Combo, Arched Top	2702			
Combo, Arched Top/ Bottom	2703			
Short	2751			
	2752			

1 Refer to your local C.H.I. Dealer for exact color match.

Short, Long Arched



Limited Warranty

Part of owning a C.H.I. garage door is knowing that you can rely on the industry's best warranty. To maintain proper operation, an annual service inspection by a C.H.I. dealer is encouraged.











MAKING A BETTER GARAGE DOOR

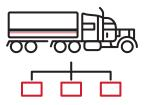
C.H.I. Overhead Doors was built on the idea that garage doors should be exceptional in quality, craftsmanship, and value.

From the beginning, C.H.I. set out to be a different kind of garage door company. One that not only builds garage doors, but that also celebrates heritage, tradition, and values.

As the premier garage door manufacturer, we continue to grow with a dedicated purpose - to provide our customers with the very best in garage doors and service. We work continuously to improve our products and manufacturing process one door at a time.

For more information, visit chiohd.com/why-chi

Photo of C.H.I. Overhead Doors manufacturing facility



DEALER NETWORK

Our garage doors are sold only through our network of C.H.I. dealers: dedicated professionals who install and service our doors with the same quality and workmanship that we use to manufacture them.



WARRANTY

The warranty is only as good as the support you receive when you need it. C.H.I. is the leader in the garage door industry for the best warranty support after the sale.



SUSTAINABILITY

Our community is quiet, safe, and clean – and we do our part to keep it that way. We've taken steps to ensure that our operations, processes, and the products we use have minimal impact on the environment.



CHANGING LIVES

Supporting the communities we live in is a cornerstone of our business, and we are devoted to helping those who are in need of a new, safe, and secure garage door.



THE WARRANTY YOU CAN TRUST

C.H.I. Overhead Doors manufactures products that are exceptional in quality and craftsmanship, and built to stand the test of time. Our Limited Lifetime Warranty covers all the essential elements of your door, offering peace of mind and keeping your door in motion.

Learn more at chiohd.com/warranty

Consult with your C.H.I. Dealer for specific warranty coverage as each model varies in coverage.



LIFETIME PACKAGE

Extend your lifetime warranty to the entire door with the Lifetime Package. This option provides upgraded hardware and springs and lifetime coverage for as long as you own your home.



APPEARANCE PACKAGE

All hardware, including struts and track, is powder coated, creating a complete garage door system that is functional and creates a lasting impression.



C.H.I. COLOR MATCHING

Our in-house powder coating provides 100's of color options and can add another layer of protection from the outside elements.

Custom Sherwin-Williams paint formulas are also available to allow you to match your home's trim or siding with your C.H.I. door.

Powder Coating is not available on all models, refer to your local C.H.I. Dealer for more information.





WIND LOAD

These garage doors are designed, tested, and built to the most rugged specifications. Available sizes and options will vary between models. Ask your local C.H.I. Dealer about our full line of windload rated doors.

Learn more at chiohd.com/wind-load



C.H.I. DEALERS

A BETTER BUYING EXPERIENCE

We sell all of our doors exclusively through independent, professional door installers - never a box store.

We partner with the best in the business to uphold the highest standards of quality and integrity. Personalized service, expert product knowledge, and experienced installation professionals are just a few reasons why C.H.I. Overhead Doors trusts only garage door professionals to sell and install our products.

Your Local Garage Door Professional



chiohd.com

1485 Sunrise Drive | Arthur, IL 61911 | USA

© 2017 C.H.I. Overhead Doors

printing and is subject to change without notice.