


C.H.L. | ACCENTS WOODTONES




The finest in woodtone garage doors.

EXCLUSIVELY OFFERED by C.H.I. OVERHEAD DOORS

At C.H.I. Overhead Doors, we believe garage doors should demonstrate both durability and class. Our Accents Woodtones garage doors are meticulously designed and manufactured using full color digital imaging and insulated steel to create the highest quality, most realistic woodtone doors available. Utilizing groundbreaking advances in design and technology, found only at C.H.I. Overhead Doors, each Accents Woodtones garage door is as colorful and authentic as real wood.



Step 1: Hand Select Premium Lumber
We start with carefully selected premium
lumber that is milled with precision to
uncover each board's unique grain pattern.
Only the highest quality boards, chosen for
their natural design and texture, become part
of our Accent s Woodtones family.



High-resolution digital scanning captures each detail of the wood and allows our design engineers to digitally construct each door board-by-board. This craftsmanship provides a non-repeating grain pattern that reflects the true color and appeal of real wood.



Step 3: Flawlessly Create Every Section In order to ensure the classic woodtone appearance for the life of your door, the finished product is treated with an industry leading UV topcoat, providing years of protection from the natural elements.


PREMIUM WOODTONE DOORS

ACCENTS WOODTONES

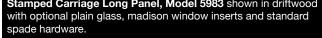
Featuring the most advanced, highest resolution finishes available, Accents Woodtones accurately portray a non-repeating wood grain to achieve the warmth, appeal, and beauty of a handcrafted wood garage door while providing the strength and durability of steel.

GARAGE DOOR STYLES Long Raised Panel Stamped Carriage Long Stamped Carriage Short Stamped Shaker Flush Carriage House shown in design 33











Flush Carriage House, Model 5217-D33 shown in dark oak with optional plain glass and madison window inserts delivers the image of a carriage house overlay garage door on a completely flat surface. Add wrought iron hardware to complete the look.



Planks, Model 3285P shown in cedar.

Planks

ACCENTS WOODTONES















Limited Lifetime Warranty

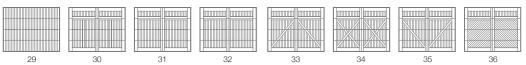
Part of owning a C.H.I. garage door is knowing that you can rely on the industry's best warranty. To maintain proper operation, an annual service inspection by a C.H.I. dealer is encouraged.

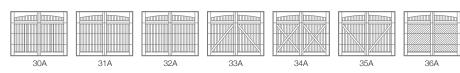






5217 FLUSH CARRIAGE HOUSE DESIGNS





WINDOW INSERTS

Short Raised Panel



2-4 Piece Sunburst





7 Piece Sunburst



6 Piece Sunburst



5 Piece Sunburst



Stockton



Cascade





Waterton



Sherwood



Cathedral

Long Raised Panel





4 Piece Sunburst



3 Piece Sunburst



Stockton



2-2 Piece Arched Stockton



4 Piece Arched Stockton



Madison



2-2 Piece Arched Madison



4 Piece Arched Madison



Cascade





Waterton



Sherwood

Stamped Carriage House Short and Long, Stamped Shaker, Flush Carriage House, Planks





2-2 Piece Arched Stockton



3 Piece Arched Stockton



4 Piece Arched Stockton





2-2 Piece Arched Madison



3 Piece Arched Madison



4 Piece Arched Madison



GLASS









Glue Chip Seeded

Plain is available as polycarbonate. Seeded not available on Short/Long Raised Panel.

DESIGNER GLASS

Frosted

Short Panel

Plain



Hawthorne



Somerset



Hampton



Newport



Temple







Hawthorne shown with platinum leading



Somerset shown with platinum leading



Hampton




Newport



Temple



Hawthorne and Somerset also available with brass leading.



LaSalle not available in 18" sections

EXTERIOR HARDWARE Permanent





Wrought Iron





Magnetic





Ashford



Clavos

ACCENTS WOODTONES MODEL SELECTION CHART

Select Your Garage Door Model										
BETTER					BEST					
Insulation Type	sulation Type 1-13/16" Polystyrene					1-7/8" Polyurethane				
R-value		R-9.65		R-10.29	R-1	6.55	R-17.19	R-1	7.54	
Backing		Steel			Steel					
Construction Type	Medium Duty Heavy Duty			Heavy Duty						
Panel Style / Model Number										
Short Raised Panel	2283						2216			
Long Raised Panel	4283						4216			
Stamped Carriage Short		5283			5216					
Stamped Carriage Long		5983			5916					
Stamped Shaker			2583			2518				
Flush Carriage House									5217	
Planks				3285P				3216P		
Personalize Your G	arage Door									
Accents Woodtones ¹										
Walnut	•	•	•	•	•	•	•	•		
Driftwood	•	•	•	•	•	•	•	•		
Mahogany	•	•	•	•	•	•	•	•	•	
Cedar	•	•	•	•	•	•	•	•	•	
Dark Oak	•	•	•	•	•	•	•	•	•	
Light Oak	9.11. 91.1	•		•	•		•	•	•	
Designer Glass All Models are available with hampton, newport, and florence.										
Hawthorne	•						•			
Somerset Temple	•						•			
LaSalle	•	•	•	•	•	•	•	•	•	
Lagaile					<u> </u>			<u> </u>		

¹ Refer to your local C.H.I. Dealer for exact woodtones match.



Stamped Shaker, Model 2583 shown in walnut with optional plain windows and glass.

C.H.I. DEALERS

A BETTER BUYING EXPERIENCE

We sell all of our doors exclusively through independent, professional door installers – never a box store.

We partner with the best in the business to uphold the highest standards of quality and integrity. Personalized service, expert product knowledge, and experienced installation professionals are just a few reasons why C.H.I. Overhead Doors trusts only garage door professionals to sell and install our products.

Your Local Garage Door Professional



chiohd.com

1485 Sunrise Drive | Arthur, IL 61911 | USA

© 2018 C.H.I. Overhead Doors

All information presented is based on the specifications and features available at the time of printing and is subject to change without notice.